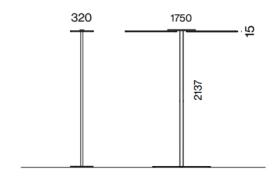
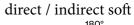
TASK direct / indirect free standing double long

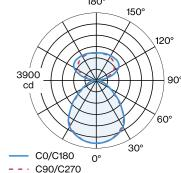


Instructions for the lighting configuration of a TASK direct / indirect free standing double long

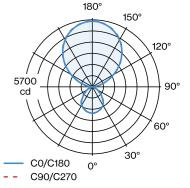
- 1 Use the provided photometric file from the website
 Attention: you get the single photometric file (cyan lines in drawing)
- 2 create a box (**blue** lines in drawing) with 630x30x15 mm and set your luminaire with single photometric files Copy single photometric files and mirror horizontally.







direct / indirect power



160

