SASSO 100 square

adjustable

trim 2 lamps

048-2730511X 048-279931G 002-90774

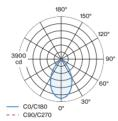


| Notes | | | |
|-------|--|--|--|
| Notes | | | |

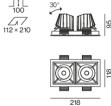


Recessed square spotlight in die-cast aluminium; 2 lamps; surface black; 30° tiltable; installation without tools in mounting set due to patented ball catch system; rectangular installation housing; suitable for ceiling thickness of 2-25 mm; passive cooling of the LEDs through improved heat sink geometry; with COB (Chip on Board) technology for maximum efficiency; no appearance of multiple shadows; light colour 3000 K; binning initial MacAdam \leq 2 SDCM; CRI \geq 90; min. 80% of luminous flux after 50000 operating hours; energy efficient LEDs with high CRI; incl. high quality lens system; precise radiation characteristic with 62° beam; degree of protection from below IP40 (from above IP20); PC2 220-240V; incl. converter, non dimmable; through wiring connection box, 3-pole or 5-pole, available as an accessory; accessories are listed separately; light source replaceable by an authorized professional; control gear replaceable by an authorized professional;


Light distribution



Product drawing







Cutout

Physical

↑ IP20 ↓ IP40

Installation instructions



Lighting calculator



SASSO 100 square adjustable

trim 2 lamps

048-2730511X 048-279931G 002-90774



| Notes | | | | | |
|-------|--|--|--|--|--|
|-------|--|--|--|--|--|

Maintenance Factors

| Operati | ng Time [h] | 10 000 | 20 000 | 30 | 000 | 40 000 | 50 000 |
|------------------------------|---|--------|--------|----------------------------------|---------|--|--------|
| LLMF | | 0.96 | 0.92 | 0. | 89 | 0.85 | 0.82 |
| LSF | | 1 | 1 | 1 | | 1 | 1 |
| MF MF LMF ^a | LMF × RSMF × Maintenance F Luminaire Main | | | RSMF ^a LLMF LSF | Lamp Lu | ırface Maintena mens Maintenaı rvival Faktor | |

^a According to "CIE 97, Maintenance of indoor electric lighting systems", 2005, ISBN 3-900-734-34-8. The values must be

Circuit Breaker Types

| Automatic Circuit Breaker Type | Number of Fixtures |
|-----------------------------------|--------------------|
| B10 | 20 |
| B16 | 32 |
| C10 | 33 |
| C16 | 53 |

Components

MOUNTING SET with trim 2 lamps

| TYPE | COLOUR | L·W·H (MM) | ARTICLE NUMBER(S) |
|---------------------------|-----------------|------------|-------------------|
| for intermediate ceilings | white aluminium | 218-118-35 | 048-279931G |
| | | | |

CONVERTER

| L·W·H (MM) | ARTICLE NUMBER(S) |
|------------|-------------------|
| 143-43-30 | 002-90774 |

Mounting accessories

THROUGH WIRING CONNECTION BOX

| ТҮРЕ | L·W·H (MM) | ARTICLE NUMBER(S) |
|---------------------------|------------|-------------------|
| non DIM cable ø 4 – 12 mm | 105-58-30 | 005-2531110 |
| DALI cable ø 4 – 12 mm | 105-58-30 | 005-2551110 |



Optional electrical accessories

DIN RAIL POWER SUPPLY

| L·W·H (MM) | ARTICLE NUMBER(S) |
|------------|-------------------|
| 72-90-63 | 005-6520210 |

DIN RAIL LED DRIVER

| TYPE | L·W·H (MM) | ARTICLE NUMBER(S) |
|--------------------------------|------------|-------------------|
| DALI-2 200-1050 mA 2 x 42W | 36-88-59 | 005-6121030 |



Optical accessories

HONEYCOMB LOUVER

| COLOUR | Ø (MM) | ARTICLE NUMBER(S) |
|-----------|--------|-------------------|
| jet black | 50 | 007-1965598 |



