SASSO 60 square downlight

semi-recessed 048-30016179S 002-90771



Project / Type

Notes Count / Date

1 IP20 ↓ IP40 -Ö × 💭 = X-PERT

General

Ceiling Semi-Recessed	
white RAL9016/gold ¹	
Inner colour gold	
front IP40 back IP20	
577 lm	

LED

4000 K
CRI ≥ 90
initial MacAdam ≤ 3 SDCM
R _g : 97 R _f : 90 R _{1-15} : 89
MR 0.81 MDER 0.74

Optical

spot beam angle 12°
UGR < 16 ≥65° <3000 cd/m²
$PstLM \le 1.0^{-2} SVM \le 0.4^{-2}$

Electrical

Physical

length 72 mm | width 72 mm | height 75 mm 0.46 kg

Cutout

recessed depth 85 mm

¹RAL code ² Value of containing product at full load (undimmed) ³ incl. consideration of optical losses, internal control unit losses & operating device efficiency

Installation instructions

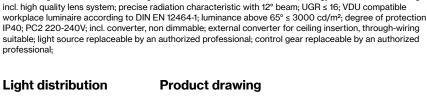


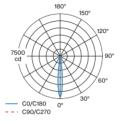
Lighting





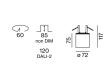






professional;

Light distribution



Square semi-recessed spotlight made of aluminium; surface white (housing/light inset); luminaire housing can be attached to mounting plate without tools by interlock; passive cooling of the LEDs through improved heat sink geometry; with COB (Chip on Board) technology for maximum efficiency; no appearance of multiple shadows; light colour 4000 K; binning initial MacAdam \leq 3 SDCM; CRI \geq 90; energy efficient LEDs with high CRI;

SASSO 60 square downlight

semi-recessed 048-30016179S 002-90771



Project / Type

Notes Count / Date

Circuit Breaker Types

6

Automatic Circuit Breaker Type	Number of Fixtures
B10	43
B13	55
B16	68
B20	85
C10	72
C13	94
C16	116
C20	145

Components

POWER SUPPLY

L·W·H (MM) 85·40·22 ARTICLE NUMBER(S) 002-90771

Optional electrical accessories

DIN RAIL POWER SUPPLY

L·W·H (MM) 72·90·63 ARTICLE NUMBER(S) 005-6520210

DIN RAIL LED DRIVER

TYPE 200 - 1050 mA | 2 x 42W L·W·H (MM) 36·88·59

